



Beach Sprints



WORLD ROWING RULE BOOK - Appendix R19





"Coastal Rowing" Formats

In recent years 2 new formats:

COASTAL ROWING

ENDURANCE (18-30min)

Coastal Rowing Regulations = App R18

BEACH SPRINT ROWING

SPRINT (1,5-2 min)

Beach Sprints Regulations = App R19.

Cf. https://worldrowing.com/technical/rules/2021-rule-book/

The World Rowing Rule Book App is now available

https://worldrowing.com/video/2021-world-rowing-beach-sprint-finals-how-to-beach-sprint/



History and future

Those formats has known a huge boost.

By doing so they are «in the picture» for the future.

	WRCC	WRBSF	ERCC	ERBSF	YOG/OG
2007	Mandelieu				
2008	San Remo				
2009	Plymouth				
2010	Istanbul				
2011	Bari				
2012	Rijeka				
2013	Helsingborg				
2014	Thessaloniki				
2015	Lima				
2016	Monaco				
2017	Thonon				
2018	Sidney				
2019	Hong Kong	Shenzen			
2020	Oeiras	Oeiras			
2021	Oeiras	Oeiras			
2022	Saundersfoot	Saundersfoot	San Sebastian	San Sebastian	
2023			La-Seyne-sur-Mer	La-Seyne-sur-Mer	
2024					
2025					
2026					Dakar (BS)
2027					
2028					Los Angeles (?)



Safety and Health

- Health and Safety
 - Each rower has to ensure that he/she is in a state of health and fitness which allows him/her to compete in Beach sprints.
 - Each rower has to ensure the ability of swimming
 - While the organising committee of a regatta shall take all reasonable steps to provide safe rowing conditions, the ultimate responsibility for competing safely lies with each individual rower and where applicable their team officials.



Categories

- Gender Categories:
 - > Men
 - Women
 - Mixed
- Age Categories:
 - Seniors
 - Under 19



Boat Classes and Equipment

BOAT CLASS	M	W	Mixed	MU19	WU19	U19 Mixed
Solo C1x	V	V		V	V	
Double Sculls C2x	V	V	V	V	V	V
Coxed Quadruple Sculls C4x+			V			

Coastal boats as defined in the Coastal regulations are in use.

- Exceptions:
- 1. No need to carry life jackets on the boat
- 2. No requirement to have the 15m buoyant line



Coastal Rowing Boats Boat classes for WRBSF

Solo (C1X)



Double (C2X)



Coxed Quadruple sculls (C4X+)





Coastal Rowing Boats Construction requirements







Coastal Rowing Boats Boat weighing



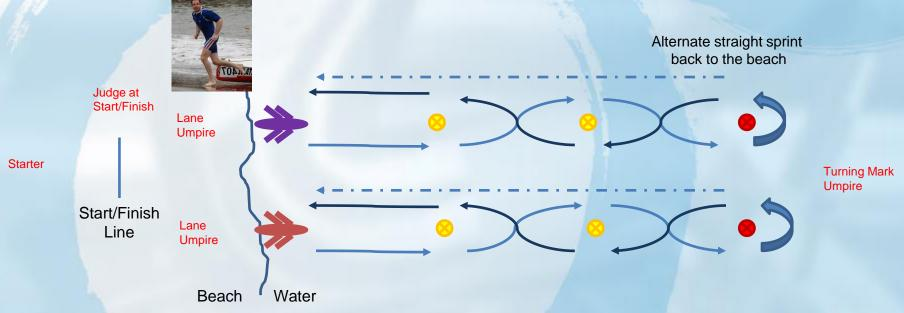




The Course

Crews race head to head over a slalom style course


- The course is ca. 250m out to the furthest buoy
- Three buoys are in each lane -> 2 options:
 slalom out + slalom in or slalom out + straight in
- A beach start and finish are used (10-50m from the water line)



Control Commission



Layout of the Course



Exact layout and traffic rules of the course

- 10-50 m running
- 85 /85/80 m between the buoys
- Slalom out straight back
- 10 50m running



Race Course

Number of lanes

In heats: There may be a maximum of 4 lanes.

Must be identical in all the distances of the layout.

In finals: The 8 finalists compete on 2 lanes.

From Quarter Finals onwards.



Progression System

- The World Rowing Progression System are the basics and foresee the following options:
 - > Multiple pools of crews;
 - **►Time trials;**
 - > Elimination heats with/without repechages;
 - > or a combination of these possibilities,
 - The goal is to come down to the number of 8 finalists.
 - Seeding system to place highest seeded crews on opposite sides of the draw.



Progression System (2)

- Lanes for the Final 8:
 - The Crew from with the fastest time in the previous round shall choose which lane it will use;
 - A crew whose previous round was a repêchage will not have priority for choosing lanes;
 - The selection should be be made at least 10 minutes before the race,
- A designated member of the Control Commission shall notify the crew's lane choice to:
 - The other crew;
 - —The timing and results officials so that they can prepare the start list;




Jury

- President of the Jury
- Starter / Finish Judge
- Judge at the Start / Race umpire*
- Lane Umpires (1 per lane)
- Turning Mark Umpire
- Members of the Control Commission



Race example (whole Race)







Beach Start – Start procedure

-			
	П		
	• •	•	

Starter & Announcer

3 Min.

THREE MINUTES

2'45'' -1'45'' Crews pesentation by announcer

1' - 45"

ONE MINUTE or similar,
 PUT THE BOATS TO THE
 WATER

30" - 20"

- GET READY
- Music to stop
- ATTENTION
- Red flag or traffic light
- Dropping flag or green light + HOOTER

Athletes

- All crew members in Start Zone under the control of the starter
- After introduction crews turn immediately back to their position
- Runner to be ready behind Start Line
- Crew + Boat handler put the boat into the water

Start of the race by the runners



Beach Start – Start procedure

Note: in the last 30" – 20" before the start the
 Starter can start at any time:

Why?

 Because he has to consider the wave situation to give to every crew the «same» water conditions



False Start and consequences

- A false start occurs when before the start command:
 - A runner's feet is across the start line
 - A crew member starts to board their boat or any part of their torso or legs
 are in or on the boat
- The Judge at the Start is the only one to judge about a false start.
- If so, he raises the red flag and the starter will stop the race in usual manner, with red flag and hooter.
- Consequences for the crew -> Yellow Card
- Being awarded 2 yellow cards for the same race a crew will be EXC by





Starter and Judge at the Start





Start and finish position of the boat



Correct Start position of the boat (before «PUT THE BOAT INTO THE WATER»).

Boat handlers ready to bring the boat into the water.

The flag marks the lane and is in line with the buoys.

Coming back the runner has to turn around this flag to ensure the correct running distance.



Beach Start

What can you see on the picture?





The Start





Start Runners and Boat Holders





Start Runners and Boat Holders what else can you see on this picture?



- 1. Race course
- 2. Boat class
- 3. Boat handler
- 4. Turning Mark Umpire
- 5. Flag





Lane Umpires

- Placement: on the beach
- Task: responsible for 1 lane
 - buoys in correct manner.
 - Check that the runner runs on the outside around the red flag (or mark) at the beach to ensure that the distance is the same for all runners





Judge at the Start - Race Umpire


After the start the Judge at the Start shall:

- Act as a Race Umpire.
- Observe the race together with the Lane Umpires and the turning point Umpire.
- Ensure the proper conduct of the race.
- Stop the race if necessary.
- Impose any penalties.
- Order a re-start (in consultation with the President of the Jury).
- Raise the white flag, if race was in order, if not, raise the red flag. The results can be released when there is a white flag or the Race Umpire has made his decision over the infringement.



Turning Mark Umpire

Shows white flag when all boats turned correctly around the buoy





Running around the flag








Finish Runner

The finish runner does not need to be the same person as the start runner.





Finish buttons







Finish runner on the Finish Line





The Finish





The Finish





Finish runners on the Finish Line





Dead Heats

If a dead heat occurs in any round (but not in a final) there has to be a <u>re-row not later than 10 minutes</u> after the finish of the race.

If it occurs again the next <u>re-row has to take place</u>

15 minutes after the finish – and so on until there is a ranking desicion.

Finish times are recorded up to 1/100 of a second.



Responsibilities of the rowers and penalties

Turning around the buoys on the designated side.

Touching is permitted, but the keel of the boat has to pass on the <u>correct</u> side.

- Penalties for not correctly rounding:
 - First 2 buoys: 30 seconds each instance.
 - > 3rd buoy: 120 seconds.
- Runner not passing on correct side of the flag
 - > 10 seconds.
- A crews rowing in a dangerous manner or in a way which is considered out of control may be excluded or otherwise sanctioned by the umpire.
- Coxed boats: the coxswain is required to be in the boat during the whole time the crew is rowing. Penalty for «loosing the cox»: DNF.



Interference and Penalty

- If a crew causes interferences to it's opponents or their equipment and causes a disadvantage to them the penalty may be:
 - EXC
 - Time penalty of 10 sec
 - Time penalty of the estimated time the opponent lost due to the interference

Note: All time sanctions are added to the crew's finish time.



Responsibilities of the rowers (2)

 Crews must make any effort to keep the boat under control while landing on the beach.

• If the boat capsizes the crew is responsible to ensure that all crew members and equipment are safe before the runner leaves the boat.

Safety has priority over finishing the race





Commercial Publicity, Sponsorship, Advertising and Identifications

- Each rower has to display as in the Coastal Regulation on the upper part of the shirt/unisuit:
- >In front:
 - **✓ Family name and country code**
- > In the back:
 - **✓** Country
- On the boat and oars: as described in App R18 for Coastal Rowing, art. 18)b)

Note: pool boats do not have the right to place any advertising or identifications on boat and oars



Adverse Weather Conditions

The <u>President of the Jury</u> together with the <u>Race Director</u> and the <u>Organising Commitee</u> shall take any decisions on:

- any delay, postponement or cancellation of the races or
- Resulting from adverse weather conditions or other matters relating to
- the safety of the rowers and equipment and officials on the water or
- the fairness of the course.





Questions?





Thank you!

